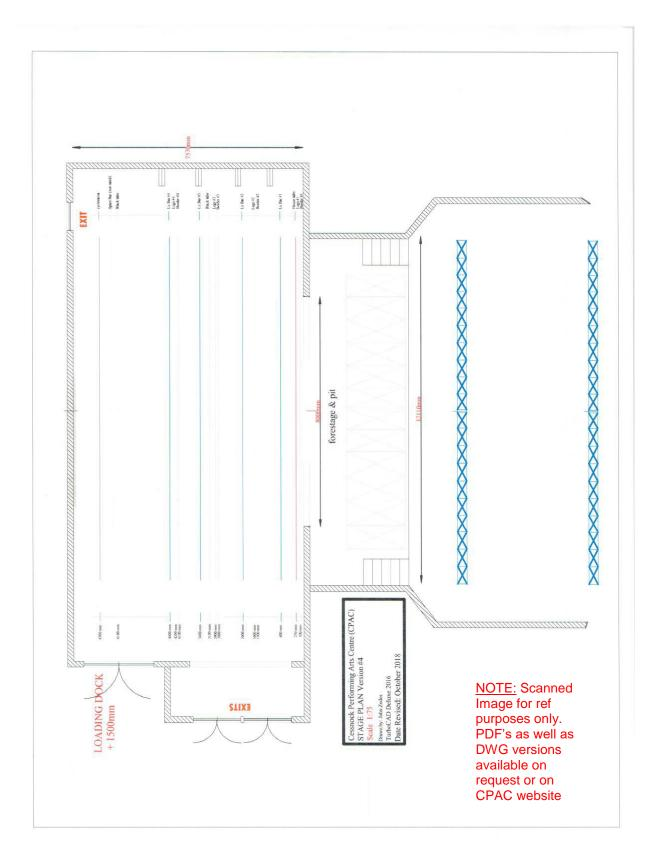


Updated 31/01/2023

VERSION # 12

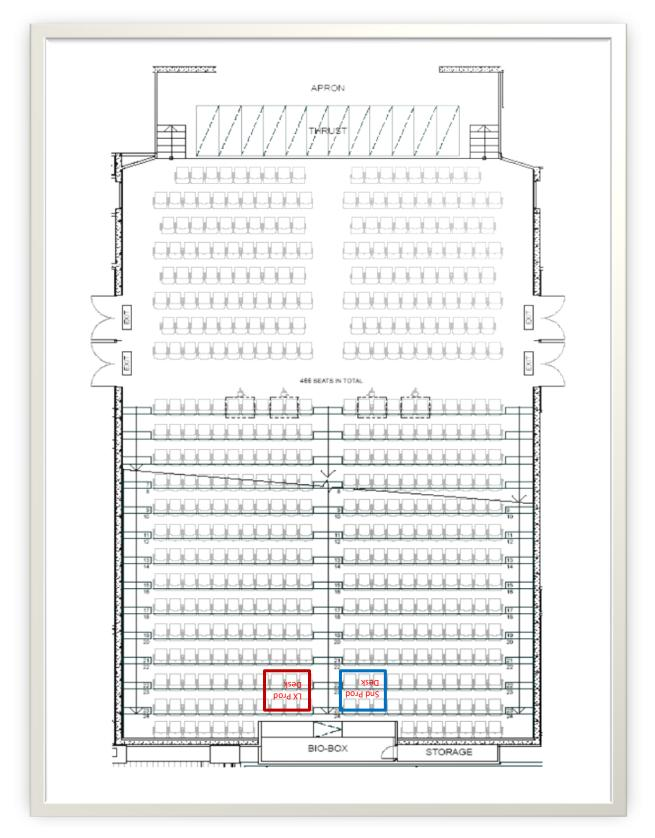
Technical Specification Information:	Page
Contents	1
Stage Plan (Not to scale)	2
Stage Plan Side Elevation (Not to scale)	3
Seating Plan / Capacity	4
Stage Info: Dimensions / Load in Facilities / Accessories	5 - 7
Heights Access Equipment:	8
Stage Hanging Plot	9
Lighting Trusses / Rigging	10
Power / Dimmers / Lighting Control Desk / Equipment	11 - 12
Standard Lighting Plot / Rig	13
Audio: Sound Desk / Equipment	14 - 16
Talkback / Piano	16
Stage Manager/ Prompt Corner	17
Performer's Facilities/ Dressing Rooms/ Laundry	17
Conference and Meeting Room Facilities	17 - 18
Audio Visual Equipment / Wi-Fi and web links	18 - 19
Disclaimer	19



STAGE PLAN:

PREPARED BY: Jarrod Behringer Technical Officer PH: 0439620749

STAGE SIDE ELEVATION:



THEATRE SEATING PLAN: Includes touring production desk positions at rear of auditorium

STAGE INFORMATION:

- The CPAC Theatre is a non-fly tower venue. The fly system is a combination of dead hung masking plus four (4) onstage lighting bars raised and lowered on motorised winches.
- The masking is comprised of four (4) sets of flat black wool legs and four (4) flat black borders.
- The stage has the following Flown and Masking Items:
 - A traveller (French Action) House curtain,
 - A mid stage traveller (French Action) flat black Tabs,
 - An upstage traveller (French Action) flat black Tabs
 - And a white cyc.
- The Stage is a flat sprung floor. The surface is Masonite painted flat black
- There is no safety curtain.

There is a small Orchestra pit which if required must have the Thrust Stage pieces removed. !!

- Stairs both Prompt and O. Prompt provide access from the Stage to the Auditorium.
- Wheelchair lift from the Stalls to the Stage level is located in Prompt Side. (Accessed from Internal Street).

Stage Dimensions:

Proscenium Openin	g: Height Width	5000 mm 8000 mm
Setting Line:	Upstage of Proscenium Wall	0000 mm
Stage Area Upstage	of Curtain / Setting Line	
	Maximum Width DS (wall-to-wall) Maximum Width US (wall-to-wall) Maximum Depth to back wall Maximum Depth to Cyc	19000 mm 17000 mm 7600 mm 6700 mm
Stage Area Downstage of Curtain / Setting Line		
	Apron Width: Side wall to side wall Apron Depth: from Pros - Steps	12100 mm 1730 mm
	Thrust Width: Side of steps to side of steps. Thrust Depth: From steps to front of stage.	10300 mm 1510 mm
	Overall forestage Depth:	3240mm

II Denotes Additional Charges apply

STAGE INFORMATION (cont.)

PS & OP Stairs/treads	s width:	with 50mm railing Without 50mm railing	800mm 900mm	
Stage stairs in	n-fills are availa	able for both sides and c	an be inserted	l upon request.
Stage Heights:	Stage Floor to	Auditorium floor underside of roof trusses Orchestra Pit (depth)		1100 mm 7350 mm 2200 mm
Stage Surface:		oor on timber rafters ered Masonite painted flat e loading		Distributed 5.0 KPA I / point load 3.6 KPA
Thrust Surface:			black Distri	buted 5.0 KPA It load 3.6 KPA
Orchestra Pit:		th erside of apron		9900 mm 3050 mm 2370 mm
Access from Stage (DS / O. Prompt) Stage / Loading Door: Located off Car Park (entry point from Cumberland St)				
		neight from street access Height access Width		1600 mm 3000 mm 2300 mm
** <u>NOTE!</u> The loading dock floor is a floating concrete slab suspended over a running creek and therefore has a Max load limit of 10 tons. Please advise CPAC in advance, if your truckload exceeds limit.				
Loading dock Floating:	Length from firm	n section to loading dock de	oors	7400mm

Loading dock Floating: Length from firm section to loading dock doors	7400mm
Width at narrowest point	3250mm.

On-Stage Trusses

On Stage Soft Goods Trusses: Dead hung using rated hardware / chain / beam clamps

12000mm Global F32 Aluminium Flat truss (300mm) Max distribution is 350 kg per truss. WLL 30kg / metre Max point load 30 kg

STAGE INFORMATION (Cont.)

On Stage Soft-Goods

Soft Goods / Drapes:

Main Curtain	red 100% fullness	5500 mm high x 12000 mm wide
Borders	flat black wool	2000 mm high x 13000 mm wide
Legs	flat black wool	6000 mm high x 2000 mm wide
Mid Stage traveller	flat black wool	6300 mm high x 13000 mm wide
Up Stage traveller	flat black wool	6300 mm high x 13000 mm wide
Сус	white	6300 mm high x 13000 mm wide

Staging Accessories Equipment:

Rostrums/ risers:

Folding Rostrums	8 x (L) 1200 mm x (W) 1000 mm x (H) 500mm with 15mm Ply Tops
Folding Rostrums	2 x (L) 1200 mm x (W) 900 mm x (H) 500mm with 15mm Ply Tops
Folding Rostrums	$6 \times (L) 2400 \text{ mm x} (W) 1200 \text{ mm x} (H) 300 \text{ mm with } 15 \text{ mm Ply Tops}$ Can be adjusted to 600 mm Heights.
Choir Risers	2 x (L) 2000 mm x (W) 380 mm x (H) 80mm Solid wood veneer.
Treads/steps:	2 x (L) 600 mm x (W) 300 mm x (H) 200mm single step
	2 x (L) 900 mm x (W) 710 mm x (H) 300mm (two steps)
	2 x (L) 900 mm x (W) 710 mm x (H) 450mm (three steps)

Assorted:	Drum Carpets
	Carpet runners.

Black material (Tat)

14 x Shot Bags.

2 x Mobile clothes racks:

3 x Full length mirrors and assorted make-up mirrors

HEIGHTS ACCESS EQUIPMENT:

EWP:

Genie AWP 25S. Max work height = 9 Mtrs

EWP Use conditions:

- Operator must be inducted in its use.
- Operators must undertake the pre op checks and
- Fill in the log book.
- Outriggers must be used when in operation and one staff member must be located at the base at all times whilst in use.

Ladders: 1 x Branach fibreglass step platform 1.8 meters (platform height)

- 1 x Branach fibreglass step platform 3.6 meters (platform height)
- 1 x Gorilla 1.8 Fibre glass "A" frame ladder.

PACC Standard Hanging Plot / Rig

Soft Goods / Masking	Distance From Set Line	Trim above Stage	Notes
Black Border #1	0000mm	4800mm	Flat black wool / piped bottom
Black Legs #1	100mm	3950mm from C/L	Flat black wool
House Curtain	250mm		Traveller operated Prompt
L.x. #1	600mm	5500mm	Motorised Winch operated flat truss
Black Border #2	1500mm	4800mm	Flat black wool / piped bottom
Black Legs #2	1600mm	3900mm from C/L	Flat black wool
L.x. #2	2000mm	5500mm	Motorised Winch operated flat truss
Black Border #3	2800mm	4800mm	Flat black wool / piped bottom
Black Legs #3	2900mm	3900mm from C/L	Flat black wool
Black Tabs / Curtain	3100mm		Traveller operated Prompt
L.x. #3	3400mm	5500mm	Motorised Winch operated flat truss
Black Border #4	4100mm	4800mm	Flat black wool / piped bottom
Black Legs #4	4200mm	3900mm from C/L	Flat black wool
L.x. #4	4400mm	6000mm	Motorised Winch operated flat truss
Black Tabs / Curtain	6100mm		Traveller operated Prompt
Сус	6700mm		White cloth

LIGHTING:

TRUSSES / RIGGING

FOH Lighting Truss #1 / #2

12000mm Prolyte H40V Aluminium Box truss (400mm x 400mm) Max distribution is 1200kgs per truss. WLL 119kg / metre Max point load 653 kg Raised and lowered by 2 x 'GIS' LP 500D8+ 500kg 'chain motors

Note: Chain Motors Remote Control Operated by authorized personnel only!

On Stage Lighting Truss #1 / #2 / #3 / #4

12000mm Global F32 Aluminium Flat truss (300mm) Max distribution is 500 kg per truss. WLL 35kg / metre Max point load 150 kg Raised and lowered by 'SSE' PW-500 Motorised Pile-wind Hoists.

Note: only authorized personnel to operate Winches!

Distances from front of stage:	FOH Truss #1: 1700mm
	FOH Truss #2: 6270mm
	For on-Stage LX Bars, refer to Standard Hanging Plot.

NOTE: Access to FOH Trusses is awkward, requiring the displacement of several seat rows to locate ladder into position to focus lanterns. This exercise is time consuming and requires 2 staff members to undertake properly and safely. Truss FOH 1 is in a fixed position for a f

ull stage wash, while our FOH 2 holds projection and specials. Clients are encouraged to consider this when scheduling rigging, focus and plotting sessions in this venue. **!!**

Same applies to rig restore. Additional staffing charges may apply depending on the complexity of changes made to both FOH trusses. **!!**

I Denotes Additional Charges apply

POWER / DIMMERS

Power Supply FOH:

	FOH Stage lighting dimmers House Light dimmers Chain Motor power Additional power	3 x 32-amp 3 phase 5 pin Wilco 1 x 32-amp 3 phase 5 pin Wilco 1 x 32-amp 3 phase 5 pin Wilco 2 x 32-amp 3 phase 5 pin Wilco
Power Supply Stage	9:	
	Stage Dimmers	8 x 32-amp 3 phase 5 pin Wilco
Road Power Hook L	Jp:	
	Road Power / Outdoor Stage	1 x 32- amp 3 phase 5 pin Wilco 1 x 40-amp 3 phase 5 pin Wilco

Lighting Control Desk / Equipment

CPAC currently employs a Pathport network system facilitating distribution of multiple universes to a variety of locations around the stage and auditorium.

Light Control Desk:		atrol Desk + 2 x 20 Fader Wing s (2 x DMX Universes)
FOH Dimmers:	Bytecraft Sol	lution 12
		dimmers (RCD protected per circuit) Outlets at Dimmer / 2 sockets per dimmer. (All Switching)
On Stage Dimmers:	Bytecraft Solution 12	
		dimmers (RCD protected per circuit) Outlets at Dimmer / 2 sockets per dimmer. (All Switching)
LANTERN STOCK:		
(FOH Trusses):	FOH Lx 1:	12 x Prolights EclProfile CT+ 15° - 30°
		2 x Clay paky Mini b
		2 x Selecon "Pacific" 14-35º 1000 w Profiles
	FOH Lx 2:	15 x Selecon "Pacific" 14-35º 1000 w Profiles

	VENUE TECHNICAL SPECS VERSION #1 - 2023
(Stage Trusses):	10 x Selecon "Pacific" 14-35º 1000 w Profiles
	7 x Selecon "Rama" 1000 w Fresnels
	15 x Event 12x12 Hex ProPars
	5 x Infinity TCYC-7 LED CYC units
	6 x ProLight EclProfile CT+ 15° / 30°
	7 x Clay Paky MiniB
Gobos:	Selecon "Pacific" Profiles Take "B" size. Holders x 15 EclProfile Gobo Holder x 10
Irises:	Selecon "Pacific" Profiles x 5 EclProfile iris x 10
Follow Spot:	1 x Selecon "Rua" 1200 w <mark>!!</mark>

Note: All lamps complete with 150kg fast coupler / globe / frames / barn doors / shutters.

Extra equipment or cabling brought into the theatre must be tested, tagged and current.

HOUSE LIGHTS

House Lighting is independent from the stage lighting system. It consists of 18 x BL100-WW-II-D50 Tungsten LED Pars controlled by Cueserver 2 Mini processor and DMX fade engine system.

Note: It is possible to set up house lights control via the Lighting desk upon request.

House Lights Pre-sets: 'Mystique' Wall stations: 8 pre-set panel @ Prompt corner &

8 pre-set panel @ Bio Box.


STANDARD RIG

Standard Rig patching: Standard rig information and patch sheets is available on website.

I Denotes Additional Charges apply

Standard Lighting Rig: Revised draft #1

<u>NOTE:</u> A PDF version of plan is available in PACC website.



PREPARED BY: Jarrod Behringer Technical Officer PH: 0439620749 1

AUDIO:

CONSOLES / EQUIPMENT

Bio Box Mixing Equipment:	1 x Allen & Heath GLD-80 -32 in/16 out (Digital Mixing console)
	1 x Allen & Heath GL2400-32 Chanel (Analog Mixing console)
CD Players:	1 x Denon DN-625
System Processor:	1 x Meyer Sound Galileo processor
	SPEAKERS
(FOH):	2 x Meyer CQ 1 (Prompt / O. Prompt Pros. Arch) 2 x Meyer UPJ –1P (Prompt / O. Prompt Pros. Arch)
(On Stage Flown Fold back):	2 x Proel "Flash 12A" Active speakers: 12" @ 200W.
Multi-core and Patching: Digital	patch: Terminated at both DSP & OP
	1 x GLD Audio Rack 24/12 – DS/OP 1 x GLD Audio Rack 8/4 – DSP
Analog	g patch: Terminates in DS/OP.
	 32 x XLR Microphone lines to Bio-Box 4 x XLR Returns from Bio-Box 8 x XLR Tie-lines from Orchestra Pit 8 x XLR Tie-lines from DS. Prompt
OTHER AUDIO EQUIPMENT: NOTE:	!! Denotes Additional Charges apply
Microphones:	 3 x Shure BETA 58A mics !! 7 x Shure SM58 mics 3 x Shure SM57 mics 2 x Crown PCC- 160 floor boundary mics. !! 3 x Superlux PRA 52B Choir mics. 2 x Sennheiser e906 mics 2 x DPA 4066 Headset units. !!

AUDIO: Contd.

Drum Microphones:

1 x Heil HDK-7 Drum Mic Kit **!!** Consisting of: Page **14** of **19**

VENUE TECHNICAL SPECS VERSION #1 - 2023 2 x PR22	
	2 x PR28 2 x PR30B +
	1 x Shure beta 52A Kick Drum mic.
Radio Microphones:	4 x SENNHEISER EW100 G3 Receivers + EW 945 Hand-held radio microphones. !! &
	SENNHEISER SK100 Body packs with
	SENNHEISER ME3, headset mics.
Lectern Mics:	3 x Earthworks MSR500 /600 Condenser Microphones.
Microphone Stands:	 13 x Beyer-dynamic GST400 Boom mic stands 3 x Round Base upright stands (black stems) 3 x Round Base upright stands (Chrome stems) 1 x short Boom stands Tripod base, 3 x short Boom stands Round Base. 3 x Heil Drum Mount Clips
DI Boxes:	4 x L.A. Audio DI-2 mark #3 3 x DB-01 Passive DI boxes 3 x Radial JDI passive DI's 1 x Radial JDI Duplex Passive Stereo DI
Mobile CD player	1 x Yamaha CDX397 (CD player)
Microphone Cabling	11 x 3 Mtr Mic cables XLR/M – XLR/F 22 x 5 Mtr Mic cables XLR/M – XLR/F 31 x 10 Mtr Mic cables XLR/M – XLR/F 15 x 20 Mtr Mic cables XLR/M – XLR/F 1 x 15 Mtr Multicore Loom 12 Sends / 4 rtrn
	3 x 15 Mtr Multicore Loom 4-way 1 x 25 Mtr 4-way Multicore Loom on drum.
	Assorted Jack – Jack & Jack – XLR M/F cables
Fold Back Wedges:	2 x JBL EON10G2 3 x Meyer UPJ –1P 5 x Quest QM450a's Powered wedges 1 x Quest QM600ASi Sub
<u>AUDIO:</u> Contd.	

Portable System: !!

1 x Spirit Mixing Console 2 x JBL EON10G2 2 x Speaker Stand

- 1 x Microphone Stand
- 2 x CD Player
- 1 x Shure SM58 Microphone

1 x Yamaha MG16/6FX (Mixing console) 1 x dbx 2231 dual 1/3 Octave EQ with limit 1 x Lexicon MPX1 - 2-in/2-out Multi Effects Processor 1 x Denon DN-625

TALKBACK Comms / PIANOS.

Talkback Systems: Wired:	1 x Ezicom 200 Master Station (in Bio Box). 5 x Ezicom 100 belt-packs
	6 x Beyer-dynamic DT-109 Headset
	Patches in Bio, Prompt and O.P. Wings,

Wireless:1 x BTR-80N-B2 UHF 2 Ch. Wireless Base Station.
4 x TR-80N-B2 UHF 2 Ch. Wireless Transceivers
4 x HR single sided Headsets

PIANOS:

On Stage:	Make: Bechstein Concert Grand
	Model: E.

Foyer/Auditorium:Make: PetrofModel: Baby Grand

Note: Pianos tuned to A440 Concert pitch. Unless otherwise specified.

NOTE: There are additional charges for piano tunning: **!!**

I Denotes Additional Charges apply

STAGE MANAGER / DRESSING ROOMS / MISCELLANEOUS:

Stage Manager Console: Prompt Corner (Positioned in Prompt Wing)

Talkback out-station. Extension leads (on Request) Flat screen Stage monitors (CCTV) Dressing Room/Auditorium/Foyer paging House Light Control: Wall Panel with 8 pre-set settings.

PERFORMER'S FACILITIES.

Dressing Room # 1:	Seats approx. 8 – 10 persons Mirrors / counter / sink / costume racks Program sound / paging / flat screen CCTV Stage monitor Toilets / shower
Dressing Room # 2:	Seats approx. 8 - 10 persons Mirrors / counter / sink / costume racks Program sound / paging / flat screen CCTV Stage monitor Toilets / shower
Disabled Toilet:	Male / Female toilet Adjacent to Dressing Rooms
Green Room:	Adjacent to Dressing Rooms Small coffee/Tea making kitchen facility. Refrigerator / sink / microwave Program sound / paging / flat screen CCTV Stage monitor
Laundry facilities:	Outside dressing rooms:
	1 x Whirlpool 8.5 Kg front end load washing machine 1 x Westinghouse dryer 1 x ironing board 2 x Irons (1 per dressing room)

CONFERENCE AND MEETING ROOM FACILITIES.

NOTE: !! Denotes Additional Charges apply

Ground Floor: Seniors Room: 9 Mtrs x 11 Mtrs Adjacent to Dressing Rooms Has its own small kitchen facilities Refrigerator / sink / microwave 1st Floor: **Program Room:** 9 Mtrs x 11 Mtrs Above Seniors Room Large open space suitable for rehearsals and conferences. Adjacent Male & Female toilets Small adjacent coffee/Tea making kitchen facility. Fitted with 1 x Hitachi CP-WU5500, DLP5200 lumens Projector. 3000 x 3000 Projection screen. Small PA system for Audio feed from Laptop. Small Meeting Room: 7 Mtrs x 5 Mtrs Adjacent to Program Room Adjacent Male & Female toilets Small adjacent coffee/Tea making kitchen facility. Projectors available for this room. !! Portable 1800 x 1800 Projection screen.

AUDIO VISUAL.

NOTE: !! Denotes Additional Charges apply

Data Projectors:	1 x Panasonic: PT-LB80, LCD. <mark>!!</mark>	3200ansi
	1 x Hitachi: CP-WU13K, DLP. <mark>!!</mark> (Permanent fixture on FOH #2 Truss)	13000ansi

AUDIO VISUAL Contd.

Projection Screens:	1 x Draper, Diplomat Tripod Screen175cm x 234cm (6' x 7')1 x Draper Universal: Folding Screen !!274cm x 366cm (12' x 9')
	Draper Universal: Front or Rear Projection Screen options. Draper Universal: Dress Kit (Black)
	1 x HP Elite laptop PC. !!
AV Accessories:	1 x Catlink, VGA to Cat-5 Converter kit
	1 x Catlink, HDMI to Cat-5 Converter kit.
	1 x Image, Projector stand - adjustable
	Assorted VGA/ HDMI/DVI and Cat- 5 Cables
Internet Wi-Fi:	Available on request.

CESSNOCK CITY COUNCIL WEB LINKS:

Tech Specs & Standard Rig:

http://www.cessnockperformingartscentre.com.au/venue-hire/theatre

DISCLAIMER:

Whilst every effort is made to fulfil hirer requirements from in-house stock; no guarantee is made that the equipment listed will be available for a particular event due to damage or circumstances beyond our control.

This document is correct at time of publishing, but it may not represent the full equipment stock list entirely as the venue upgrades its equipment from time to time in an effort to improve its capabilities or replace outmoded and malfunctioning equipment.